

Outdoor Selectable-Output Horns, Strobes, and Horn Strobes for Wall Applications

SpectrAlert® Advance outdoor audible visible products are rich with features that cut installation times and maximize profits.





Features

- Weatherproof per NEMA 4X, IP56
- Listed to ULC
- Compatible with System Sensor synchronization protocol and legacy SpectrAlert products
- Field-selectable candela settings: 15, 15/75, 30, 75, 95, 110, 115, 135, 150, 177, and 185
- Automatic selection of 12- or 24-volt operation at 15 and 15/75 candela
- Rotary switch for horn tone and three volume selections
- Horn rated at 98+ dBA at 16 volts
- Rated from -40°C to 66°C
- Universal mounting plate with an onboard shorting spring that tests wiring continuity before devices are installed
- Plug-in design with minimal intrusion into the back box
- Tamper-resistant construction
- Listed for ceiling or wall mounting

Agency Listings





SpectrAlert Advance offers the broadest line of outdoor horns, strobes, and horn strobes in the industry. With red plastic housings, wall or ceiling mounting options, and French, English or bilingual FIRE-printed devices, SpectrAlert Advance can meet virtually any application requirement, including indoor, outdoor, wet, and dry applications in temperatures from –40°C to 66°C.

Like the entire SpectrAlert Advance line, outdoor horns, strobes, and horn strobes for wall applications include a variety of features that increase application flexibility and simplify installation. First, field-selectable settings, including candela, automatic selection of 12- or 24-volt operation, horn tones, and three volume options enable installers to easily adapt devices to meet requirements.

Next, SpectrAlert Advance devices use a universal mounting plate for both wall and ceiling applications. This mounting plate includes an onboard shorting spring that ensures wiring continuity before devices are installed, so installers can verify proper wiring without mounting the devices and exposing them to potential construction damage. Once the plates are mounted, all SpectrAlert Advance devices utilize a plug-in design with a single captured screw to speed installation and virtually eliminate costly ground faults.

Outdoor devices ship with weatherproof plastic back boxes (metal back boxes are available separately) that accommodate in-and-out wiring for daisy chaining devices. Plastic back boxes feature removable side flanges and improved resistance to saltwater corrosion. Knock-outs located on the back eliminate the need to drill holes for screw-in mounting. Plastic and metal weatherproof back boxes come with ¾-inch top and bottom conduit entries and ¾-inch knock-outs at the back. A screw-in NPT plug with an O-ring gasket for a watertight seal is included with each back box.

SpectrAlert Advance Outdoor Horn, Strobe, and Horn Strobe Specifications

Architect/Engineer Specifications

General

SpectrAlert Advance outdoor horns, strobes, and horn strobes shall mount to a weatherproof back box. A universal mounting plate shall be used for mounting ceiling and wall products. The notification appliance circuit wiring shall terminate at the universal mounting plate. Also, SpectrAlert Advance products, when used with the Sync◆Circuit™ Module accessory, shall be powered from a non-coded notification appliance circuit output and shall operate on a nominal 12 or 24 volts. When used with the Sync◆Circuit Module, 12-volt-rated notification appliance circuit outputs shall operate between 9 and 17.5 volts; 24-volt-rated notification appliance circuit outputs shall operate between 17 and 33 volts. Outdoor SpectrAlert Advance products shall operate between −40°C and 66°C from a regulated DC or full-wave rectified unfiltered power supply. Strobes and horn strobes shall have field-selectable candela settings including 15, 15/75, 30, 75, 95, 110, 115, 135, 150, 177, and 185.

Strobe

The strobe shall be a System Sensor SpectrAlert Advance Model ______ listed to CAN/ULC S526 and shall be approved for fire protective service. The strobe shall be wired as a primary-signaling notification appliance and comply with the Americans with Disabilities Act requirements for visible signaling appliances, flashing at 1 Hz over the strobe's entire operating voltage range. The strobe light shall consist of a xenon flash tube and associated lens/reflector system. The strobe must be installed with its weatherproof back box in order to remain outdoor approved per ULC. The strobe shall be suitable for use in wet environments.

Horn Strobe Combination

The horn strobe shall be a System Sensor SpectrAlert Advance Model ______ listed to CAN/ULC S525 and S526 and shall be approved for fire protective service. The horn strobe shall be wired as a primary-signaling notification appliance and comply with the Americans with Disabilities Act requirements for visible signaling appliances, flashing at 1 Hz over the strobe's entire operating voltage range. The strobe light shall consist of a xenon flash tube and associated lens/reflector system. The horn shall have three audibility options and an option to switch between a temporal three pattern and a non-temporal (continuous) pattern. These options shall be set by a multiple position switch. On four-wire products, the strobe shall be powered independently of the sounder. The horn or horn strobe models shall operate on a coded or non-coded power supply. The horn strobe must be installed with its weatherproof back box in order to remain outdoor approved per ULC. The horn strobe shall be suitable for use in wet environments.

Physical/Electrical Specifications	
Operating Temperature	–40°C to 66°C (–40°F to 151°F)
Strobe Flash Rate	1 flash per second
Nominal Voltage	Regulated 12 DC/FWR or regulated 24 DC/FWR ¹
Operating Voltage Range ²	8 to 17.5 V (12 V nominal) or 16 to 33 V (24 V nominal)
Input Terminal Wire Gauge	12 to 18 AWG
Wall-Mount Dimensions (including lens)	142 mm L \times 119 mm W \times 64 mm D (5.6"L \times 4.7"W \times 2.5"D)
Horn Dimensions	142 mm L × 119 mm W × 33 mm D (5.6"L × 4.7"W × 1.3"D)
Wall-Mount Weatherproof Back Box Dimensions (SA-WBB)	145 mm L × 130 mm W × 51 mm D (5.7″L × 5.1″W × 2.0″D)

Notes:

1. Full Wave Rectified (FWR) voltage is a non-regulated, time-varying power source that is used on some power supply and panel outputs. 2. P, S, PC, and SC products will operate at 12 V nominal only for 15 and 15/75 cd.

Current Draw Data

Max. Strobe Current Draw (mA RMS)						
		8–17.5 Vo	lts	16-33 Volts		
	Candela	DC	FWR	DC	FWR	
Standard	15	123	128	66	71	
Candela	15/75	142	148	77	81	
Range	30	NA	NA	94	96	
	75	NA	NA	158	153	
	95	NA	NA	181	176	
	110	NA	NA	202	195	
	115	NA	NA	210	205	
High	135	NA	NA	228	207	
Candela	150	NA	NA	246	220	
Range	177	NA	NA	281	251	
	185	NA	NA	286	258	

Max. Horn Curre	nic Brain (nii)		8–17.5 Volts		16-33 Volts		
Count Dollars	dD.						
Sound Pattern	dB	DC	FWR	DC	FWR		
Temporal	High	57	55	69	75		
Temporal	Medium	44	49	58	69		
Temporal	Low	38	44	44	48		
Non-Temporal	High	57	56	69	75		
Non-Temporal	Medium	42	50	60	69		
Non-Temporal	Low	41	44	50	50		
Coded	High	57	55	69	75		
Coded	Medium	44	51	56	69		
Coded	Low	40	46	52	50		

Max. Current Draw (mA R	MS), 2-Wire	Horn Strobe	, Standard	Candela Ran	ge (15–115	cd)			
	8–17.5 V	olts	16–33 V	olts					
DC Input	15	15/75	15	15/75	30	75	95	110	115
Temporal High	137	147	79	90	107	176	194	212	218
Temporal Medium	132	144	69	80	97	157	182	201	210
Temporal Low	132	143	66	77	93	154	179	198	207
Non-Temporal High	141	152	91	100	116	176	201	221	229
Non-Temporal Medium	133	145	75	85	102	163	187	207	216
Non-Temporal Low	131	144	68	79	96	156	182	201	210
FWR Input				-		_			
Temporal High	136	155	88	97	112	168	190	210	218
Temporal Medium	129	152	78	88	103	160	184	202	206
Temporal Low	129	151	76	86	101	160	184	194	201
Non-Temporal High	142	161	103	112	126	181	203	221	229
Non-Temporal Medium	134	155	85	95	110	166	189	208	216
Non-Temporal Low	132	154	80	90	105	161	184	202	211

Max. Current Draw (mA RMS), 2-Wire Horn Strobe, High Candela Range (135–185 cd)									
	16–33 \	/olts				16-33 Volts			
DC Input	135	150	177	185	FWR Input	135	150	177	185
Temporal High	245	259	290	297	Temporal High	215	231	258	265
Temporal Medium	235	253	288	297	Temporal Medium	209	224	250	258
Temporal Low	232	251	282	292	Temporal Low	207	221	248	256
Non-Temporal High	255	270	303	309	Non-Temporal High	233	248	275	281
Non-Temporal Medium	242	259	293	299	Non-Temporal Medium	219	232	262	267
Non-Temporal Low	238	254	291	295	Non-Temporal Low	214	229	256	262

Candela Derating

For K series products used at low temperatures, listed candela ratings must be reduced in accordance with this table.

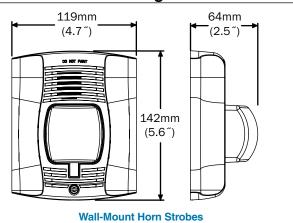
tilis table.	
Strobe Output (cd)	
Listed Candela	Candela rating at -40°C
15	
15/75	Do not use below 0°C
30	
75	44
95	70
110	110
115	115
135	135
150	150
177	177
185	185

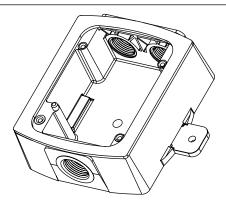
Horn Tones and Sound Output Data

Horn and	Horn Strob	e Output	(dBA) in	anechic	room			
Switch	Sound		8–17.5 Volts		16–33 Volts		24-Volt Nomina	al
Position	Pattern	dB	DC	FWR	DC	FWR	DC	FWR
1	Temporal	High	93	93	94	94	99	98
2	Temporal	Medium	89	89	92	92	96	96
3	Temporal	Low	88	87	90	88	94	89
4	Non- Temporal	High	92	92	97	97	100	100
5	Non- Temporal	Medium	88	88	95	94	98	98
6	Non- Temporal	Low	79	80	91	90	96	92
7 [†]	Coded	High	92	92	98	98	101	101
8†	Coded	Medium	88	88	95	95	97	98
9†	Coded	Low	85	85	91	91	96	92
+0								

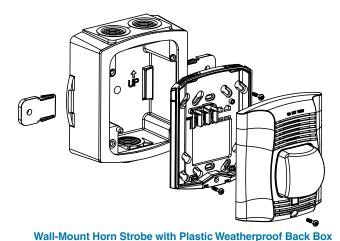
[†]Settings 7, 8, and 9 are not available on 2-wire horn strobe.

SpectrAlert Advance Diagrams





Wall Plastic Weatherproof Back Box



SpectrAlert Advance Ordering Information

Model	Description
Wall Horn Strobes	
P2RKA*†	2-Wire Horn Strobe, Standard cd, Red, Outdoor (includes plastic weatherproof back box)
P4RKA [†]	4-Wire Horn Strobe, Standard cd, Red, Outdoor (includes plastic weatherproof back box)
P4RHKA [†]	4-Wire Horn Strobe, High cd, Red, Outdoor (includes plastic weatherproof back box)
Wall Strobes	
SRKA*†	Strobe, Standard cd, Red, Outdoor (includes plastic weatherproof back box)
SRHKA*†	Strobe, High cd, Red, Outdoor (includes plastic weatherproof back box)
Horns	
HRKA [†]	Horn, Red, Outdoor (includes plastic weatherproof back box)
Accessories	
SA-WBB	Red, Metal Weatherproof Back Box

Notes

[†] Add "-R" to model number for weatherproof replacement device (no back box included), only for use with weatherproof outdoor flush mounting plate, WTP and WTPW. "Standard cd" refers to strobes that include 15, 15/75, 30, 75, 95, 110, and 115 candela settings. "High cd" refers to strobes that include 135, 150, 177, and 185 candela settings. When replacing standard outdoor units both the device and back box must be replaced.



^{*} Add "-F" for French or "-B" for Bilingual (French and English) marking to model number. e.g., P2RK-AB.