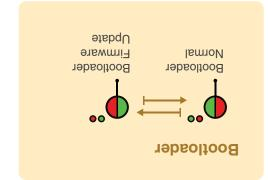
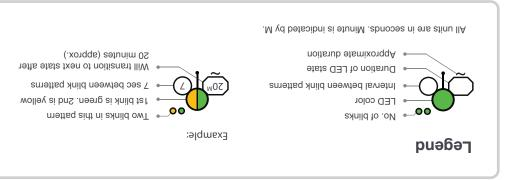
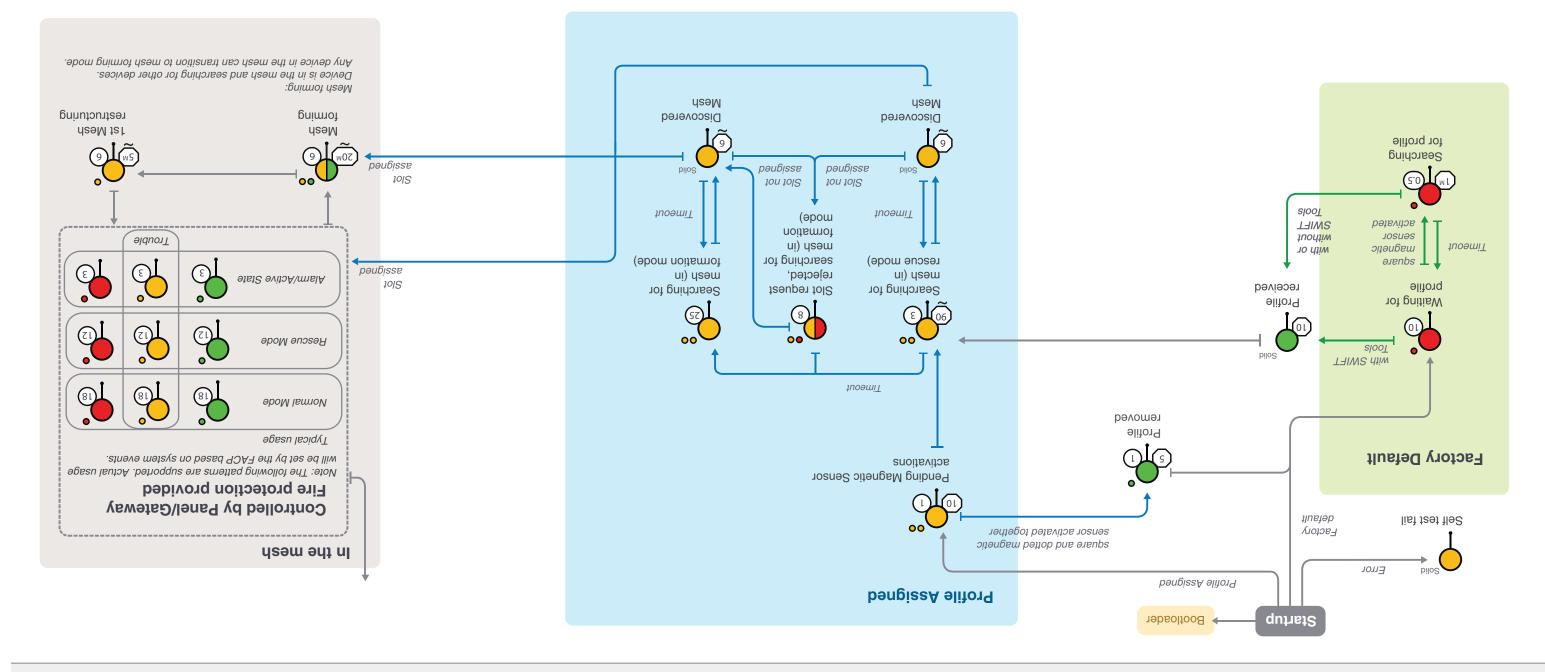
PN 50122634-001:C 7/30/2015 15-351







LED Table - Display Driver

In The Mesh

| Condition | Action Required | LED Dottorn | 0 1111 | |
|--|---|---|--|--|
| | Action Hequired | LED Pattern | Condition | Action Required |
| Device has failed internal self diagnostics | Restart the device. If problem persists. Contact customer support | Active/Alarm state | Device has been activated | |
| Device has returned to factory default state | | Active/Alarm state | Device has been activated | |
| Device is now profile assigned. | | Active/Alarm state | Device has been activated | |
| | | Rescue mode | Device is in the mesh and searching for lost devices Device may be in trouble | Refer to the panel to identify the trouble and possible solution |
| Condition | Action Required | Rescue mode | Device is in the mesh and searching for lost devices | |
| Device is factory default | | Rescue mode | Device is in the mesh and searching for lost devices | |
| Device is factory default and requesting a profile from a distributor or gateway | Use SWIFT Tools to assign profile or activate switch to search for profile | Normal mode | Device is in the mesh and may be in trouble | Refer to the panel to identify the trouble and possible solution |
| | | Normal mode | Device is in the mesh | |
| <u> </u> | | Normal mode | Device is in the mash | |
| Condition | Action Required | 18 Normal mode | Boviou is in the most | |
| Device not permitted into the mesh | Confirm device count and software version | Mesh forming | Device is in the mesh and looking for devices that are not in the mesh | |
| Profile is assigned | | 1st Mesh restructu | uring Mesh is formed and initializing | |
| | | Bootloader | | |
| Profile is assigned and device is searching for the mesh | Ensure the mesh is in rescue mode or wait for timeout to search mesh in formation mode | LED Pattern | Condition | Action Required |
| | | Bootloader Normal | Device is ready to update | Use SWIFT Tools to initiate the download |
| | Ensure the mesh is in formation mode | Bootloader Firmware Update | New application code is being downloaded | |
| | Device has returned to factory default state Device is now profile assigned. Condition Device is factory default Device is factory default and requesting a profile from a distributor or gateway Condition Device not permitted into the mesh Profile is assigned Profile is assigned and device | Device has returned to factory default state Device is now profile assigned. Condition Action Required Device is factory default Device is factory default Device is factory default and requesting a profile from a distributor or gateway Condition Action Required Use SWIFT Tools to assign profile or activate switch to search for profile Condition Action Required Confirm device count and software version Profile is assigned Profile is assigned and device is searching for the mesh Ensure the mesh is in rescue mode or wait for timeout to search mesh in formation mode | Device has returned to factory default state Device is now profile assigned. Condition Action Required Device is factory default and requesting a profile from a distributor or gateway Device not permitted into the mesh Profile is assigned Profile is assigned Contition Action Required Use SWIFT Tools to assign profile or activate switch to search for profile Condition Action Required Use SWIFT Tools to assign profile or activate switch to search for profile Output Condition Action Required Confirm device count and software version Profile is assigned Ensure the mesh is in rescue mode Bootloader LED Pattern Device Bootloader Firmware Bootloader Firmware | Device has returned to factory default state Device is now profile assigned. Condition Action Required Device is factory default and requesting a profile from a distributor or gateway Device is factory default Condition Action Required Uso SWIFT Tools to assign profile or activate switch to search for profile assigned in the mesh and searching for lost devices been activated Device is factory default Uso SWIFT Tools to assign profile or activate switch to search for profile Touch to search for profile assigned in the mesh and searching for lost devices been activated Rescue mode Device is in the mesh and searching for lost devices been activated Device is factory default Device is factory default Uso SWIFT Tools to assign profile or activate switch to search for profile Touch to search for profile assign profile or activate switch to search for profile Touch to search for profile assign profile or activate switch to search for profile Touch to search for profile assign profile or activate switch to search for profile assign profile or activate switch to search for profile assign profile or activate switch to search for profile assign profile from a distributor or gateway Condition Action Required Normal mode Device is in the mesh and looking for device is in the mesh and may be in trouble Normal mode Device is in the mesh and may be in trouble Normal mode Device is in the mesh and may be in trouble Normal mode Device is in the mesh and may be in trouble Normal mode Device is in the mesh and may be in trouble Touch is in the mesh and looking for device is in the mesh and may be in trouble Normal mode Device is in the mesh and looking for device is in the mesh and may be in trouble Normal mode Device is in the mesh and looking for device is in the mesh and may be in trouble Normal mode Device is in the mesh and looking for device is in the mesh and may be in trouble Normal mode Device is in the mesh and looking for device is in the mesh and looking for device is in the mesh |

