Manual Switches

AML33/35 Series

page 19

page 47 page 58

page 60

Power Duty Paddle


INCANDESCENT, NEON, OR NON-LIGHTED DISPLAY



Colored housing covers ordered separately.

CONTACT ARRANGEMENT





FEATURES

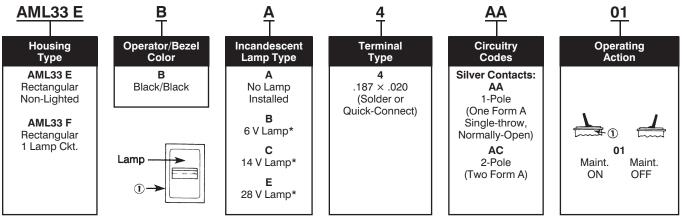
- Toggle type paddle operators permanently installed in rectangular housings.
- 2-position maintained action.
- AML33 lamp circuit independent of switch circuit.
- UL recognized, CSA certified.



*AML33 Series: 2-pole only. *AML35 Series: 1-pole and 2-pole.

AML33 ORDER GUIDE

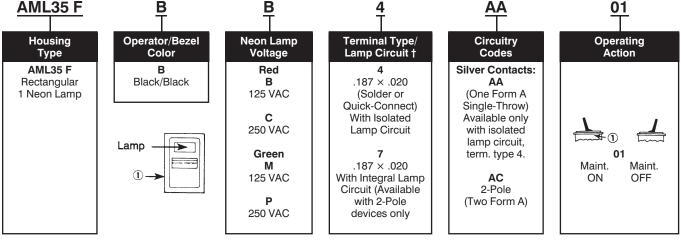
AML33 accepts one incandescent lamp which can be furnished installed or ordered separately.



* Lamps will be installed per each lamp circuit specified in the Housing Type.

AML35 ORDER GUIDE

AML35 has neon lamp wired to 125 or 250 VAC resistor.



1) The "MICRO SWITCH" identification is shown on this side of the switch housing.

Example: AML35FBB4AA01

Rectangular paddle switch housing; black paddle and bezel; 125 VAC neon lamp; $.187 \times .020$ terminals with isolated lamp circuit; 1-Pole Form A Single-Throw; with circuit ON in one extreme position and OFF in the other (maintained).