

Product Data Sheet

Product Datasheet

4ND Nitrogen Dioxide Sensor

Document Purpose

The purpose of this document is to present the performance specification of the 4ND Nitrogen Dioxide gas sensor.

This document should be used in conjunction with Operating Principles (OP08) and the Product Safety Datasheet (PSDS 5).

The data provided in this document are valid at 20°C, 50% RH and 1013 mBar for 3 months from the date of sensor manufacture.

Output signal can drift below the lower limit over time. For guidance on the safe use of the sensor, please refer to Operating Principles (OP08).

Doc. Ref.: 4nd.indd ECN I 4898 Issue 6 4th September 2017

CITY TECHNOLOGY ENGINEERING SAFETY



Nitrogen Dioxide (NO₂) Gas Sensor Part Number: AG200-800

Product Data Sheet

Key Features & Benefits:

- · Industry leading reliability
- Improved performance variability

Technical Specifications

MEASUREMENT

Operating Principle
Measurement Range
Maximum Overload

1-electrode electrochemical
0-20 ppm NO₂
150 ppm NO₂

Resolution 0.1 ppm

(Electronics dependent)

Filter None

Sensitivity* $0.60 \pm 0.15 \,\mu\text{A/ppm}$

Response Time $(T_{90})^*$ < 25 seconds

Baseline Offset (clean air)* -0.2 to +0.2 ppm equivalent Zero Shift (+20°C to +40°C) 0.2 ppm equivalent

Repeatability 2% of signal

Linearity Linear

ELECTRICAL

 $\begin{array}{c|c} \textbf{Recommended Load Resistor} & 33~\Omega \\ \textbf{Bias Voltage} & \text{Not required} \end{array}$

MECHANICAL

Housing Material ABS
Weight 5g (approx.)
Orientation Any

ENVIRONMENTAL

LIFETIME

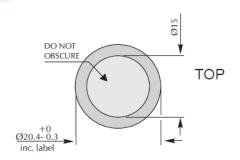
Long Term Output Drift | < 2% signal drift / month

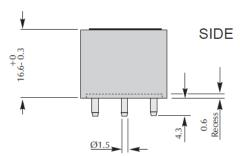
Recommended Storage Temp | 0 to 20°C

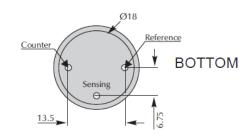
Expected Operating Life | 2 years in air

Storage Life | 6 months in sealed container

Product Dimensions







All dimensions in mm
All tolerances ±0.15 mm unless otherwise stated

IMPORTANT NOTE: Connection should be made via PCB sockets only. Soldering to the pins will seriously damage your sensor.

* Specifications are valid at 20°C, 50% RH and 1013 mBar, using City Technology recommended circuitry. Performance characteristics outline the performance of sensors supplied within the first 3 months. Output signal can drift below the lower limit over time.

Doc. Ref.: 4nd.indd ECN I 4898 Issue 6 4th September 2017 Page 2 of 3





Product Data Sheet

Poisoning

CiTiceLs are designed for operation in a wide range of environments and harsh conditions. However, it is important that exposure to high concentrations of solvent vapours is avoided, both during storage, fitting into instruments, and operation.

When using sensors with printed circuit boards (PCBs), degreasing agents should be used before the sensor is fitted. Do not glue directly on or near the CiTiceL as the solvent may cause crazing of the plastic.

Cross Sensitivity Table

Whilst CiTiceLs are designed to be highly specific to the gas they are intended to measure, they will still respond to some degree to various other gases. The table below is not exclusive and other gases not included in the table may still cause a sensor to react.

IMPORTANT NOTE: The cross sensitivity data shown below does not form part of the product specification and is supplied for guidance only. Values quoted are based on tests conducted on a small number of sensors and any batch may show significant variation. For the most accurate measurements, an instrument should be calibrated using the gas under investigation.

Gas	Concentration Used (ppm)	4ND (ppm NO ₂)
Carbon Monoxide, CO	300	0
Hydrogen Sulfide, H ₂ S	15	~ -1.2
Sulfur Dioxide, SO ₂	5	0
Nitric Oxide, NO	35	0
Chlorine, Cl ₂	1	~ 1

SAFETY NOTE

This sensor is designed to be used in safety critical applications. To ensure that the sensor and/or instrument in which it is used, are operating properly, it is a requirement that the function of the device is confirmed by exposure to target gas (bump check) before each use of the sensor and/or instrument. Failure to carry out such tests may jeopardize the safety of people and property.

Every effort has been made to ensure the accuracy of this document at the time of printing. In accordance with the company's policy of continued product improvement City Technology Limited reserves the right to make product changes without notice. The products are always subject to a programme of improvement and testing which may result in some changes in the characteristics quoted. As the products may be used by the client in circumstances beyond the knowledge and control of City Technology Limited, we cannot give any warranty as to the relevance of these particulars to an application. It is the clients' responsibility to carry out the necessary tests to determine the usefulness of the products and to ensure their safety of operation in a particular application.

Doc. Ref.: 4nd.indd ECN I 4898 Issue 6 4th September 2017

Web: www.citytech.com Email: sales@citytech.com Call: +44(0) 23 9228 8100

Page 3 of 3

